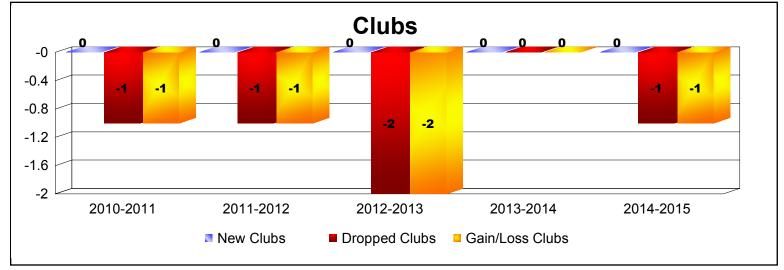
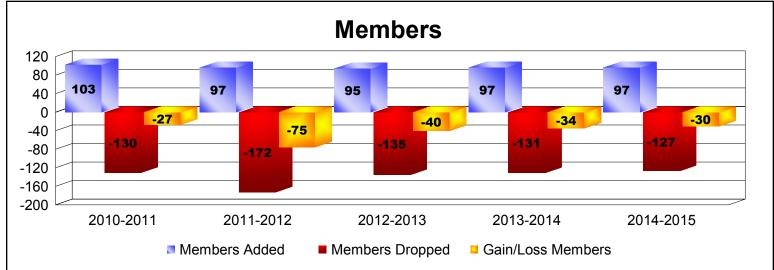
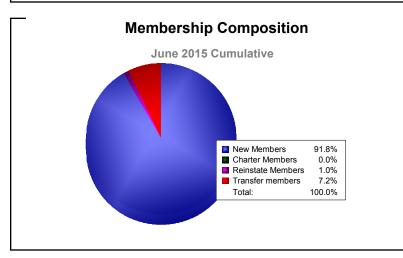
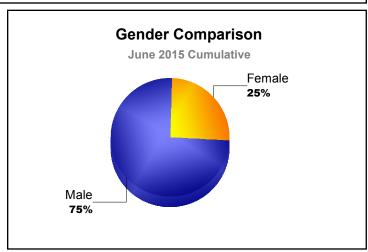
District 20 Y1 As of June 2015 Cumulative

Year	New Clubs	Dropped Clubs	Gain/ Loss Clubs	New Members	Charter Members	Reinstate Members	Transfer Members	Total Member Added	Total Members Dropped	Gain/ Loss Members
2010-2011	0	-1	-1	88	0	13	2	103	-130	-27
2011-2012	0	-1	-1	90	0	6	1	97	-172	-75
2012-2013	0	-2	-2	90	0	1	4	95	-135	-40
2013-2014	0	0	0	90	0	5	2	97	-131	-34
2014-2015	0	-1	-1	89	0	1	7	97	-127	-30
Average	0	-1	-1	89	0	5	3	98	-139	-41









MBR0065 Page 1 of 1 7/23/2015 9:07:44AM